
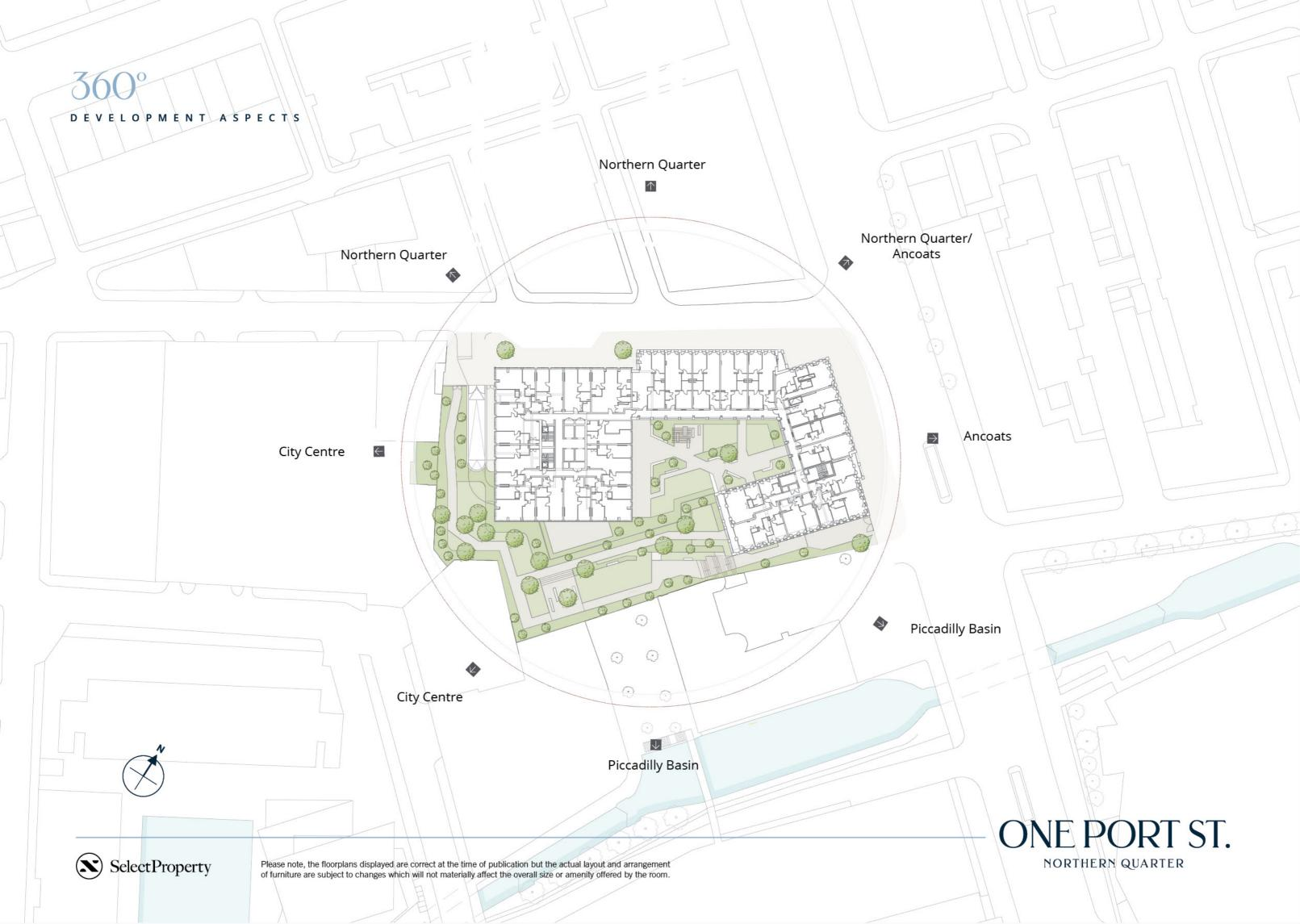
One Port Street Floorplans

PRESTIGE COLLECTION



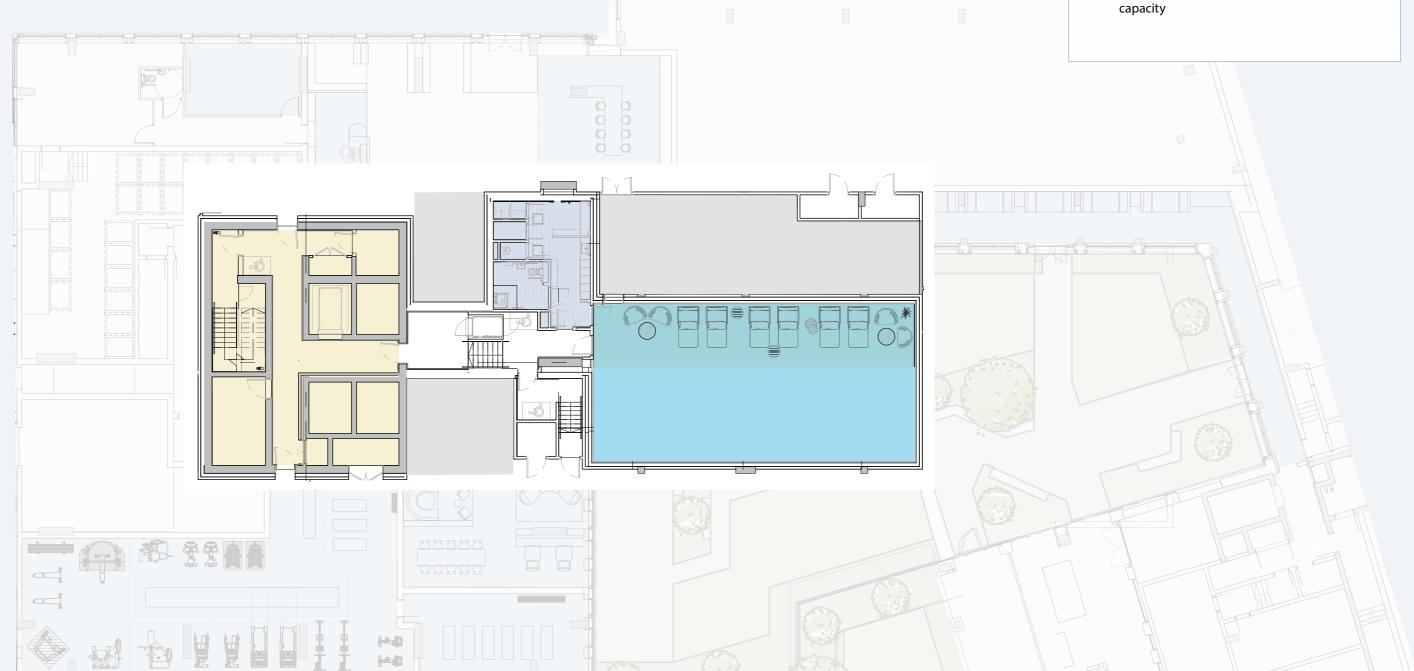


AMENITY SPACE

LOWER GROUND FLOOR

Lower Ground Leisure Suite

- Cutting-edge swimming pool and spa pool with skylight windows
- Residents parking with electric charging capacity





AMENITY SPACE

GROUND FLOOR Premium food and beverage outlet Hotel-style grand lobby centred around real firepit Parcel store Reception area 0 0 0 000 **Private working booths** Ground floor urban garden courtyard with ambient lighting and seating Innovative co-working space 33333 BBBBB d

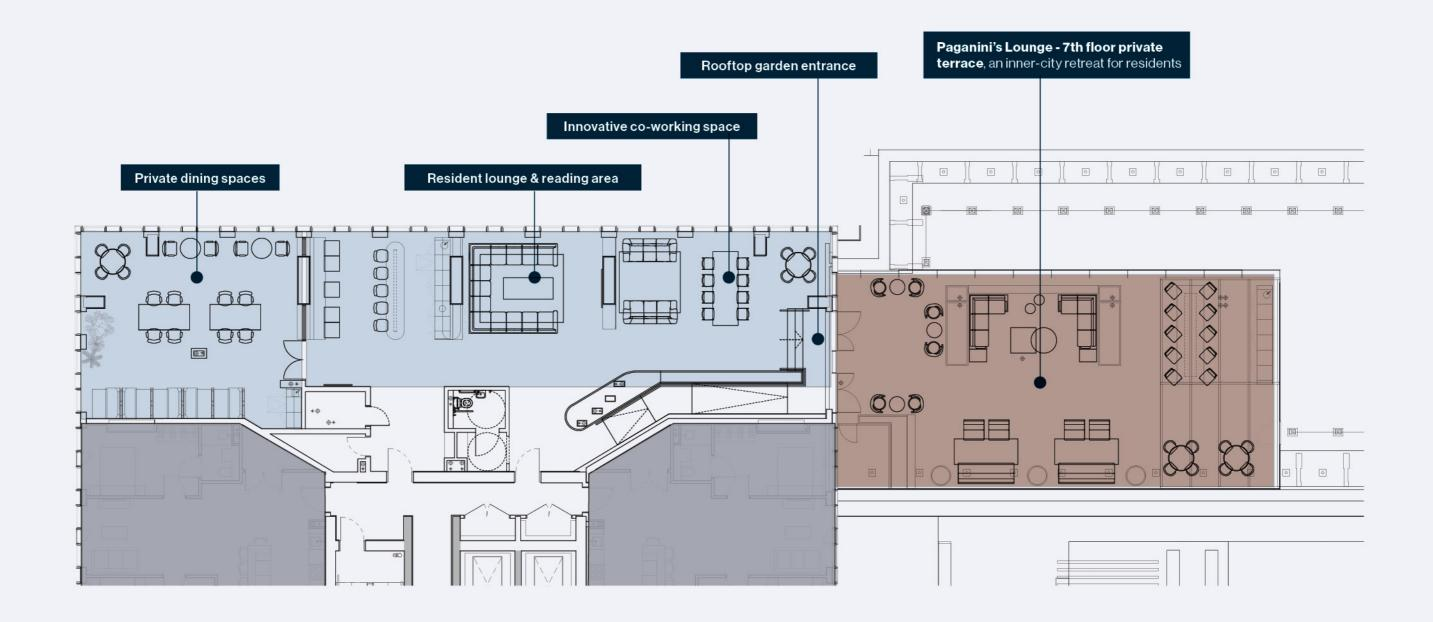


Fitness studio

State-of-the-art gymnasium

7TH FLOOR CLUB LOUNGE

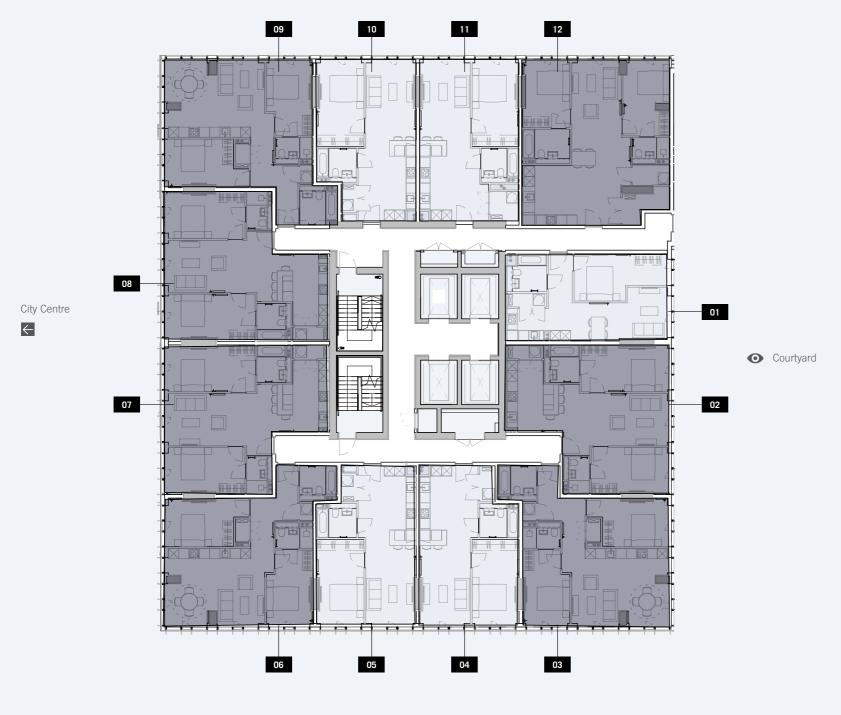
UNRIVALLED INTERIOR DESIGN AND AESTHETIC





LEVEL 01 - 06

Northern Quarter



| COLOR | APT NO | BEDROOM | TOTAL SIZE (SQFT) |
|-------|--------|---------|-------------------|
| | 1 | 1 BED | 508 |
| | 2 | 2 BED | 758 |
| | 3 | 2 BED | 755 |
| | 4 | 1 BED | 541 |
| | 5 | 1 BED | 538 |
| | 6 | 2 BED | 755 |
| | 7 | 2 BED | 758 |
| | 8 | 2 BED | 758 |
| | 9 | 2 BED | 763 |
| | 10 | 1 BED | 538 |
| | 11 | 1 BED | 571 |
| | 12 | 2 BED | 861 |
| | | | |

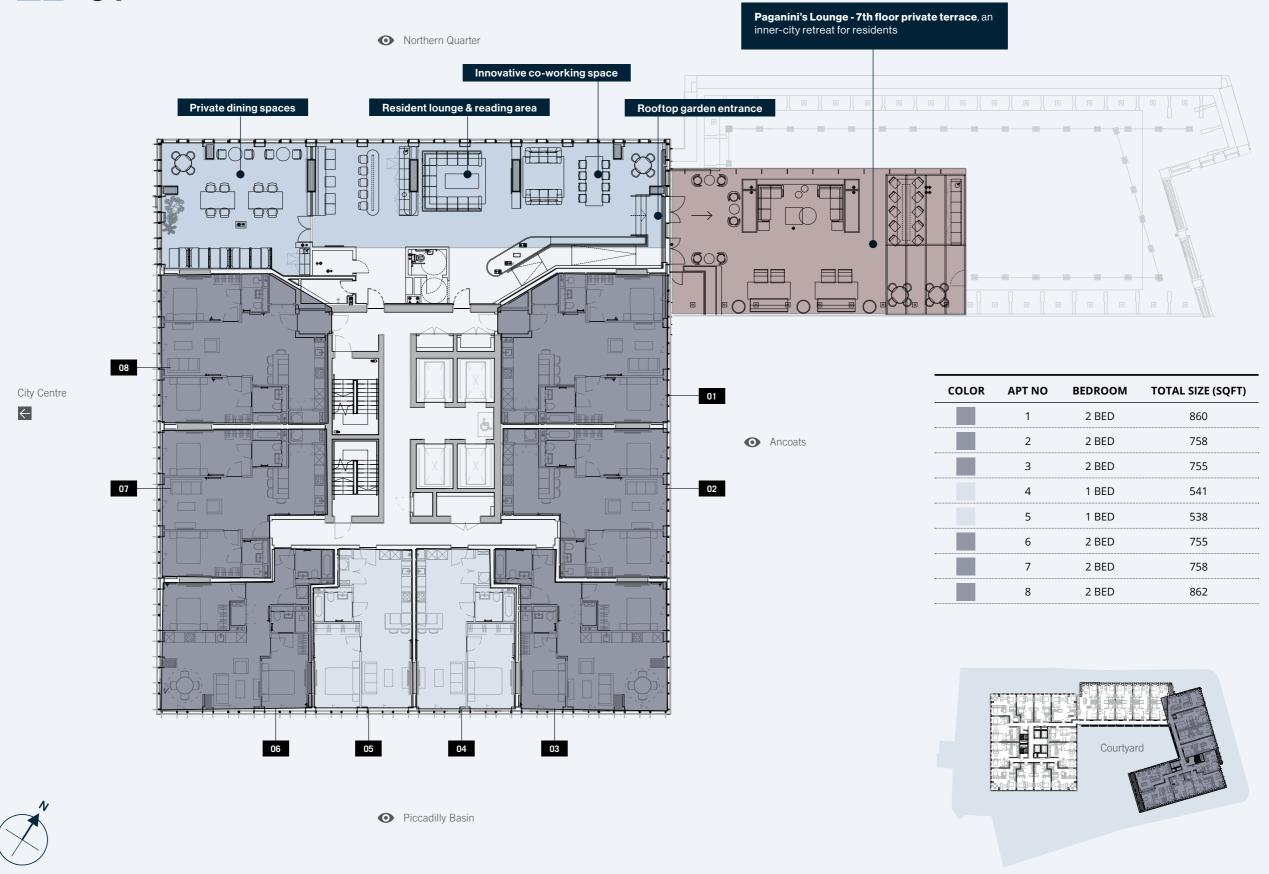




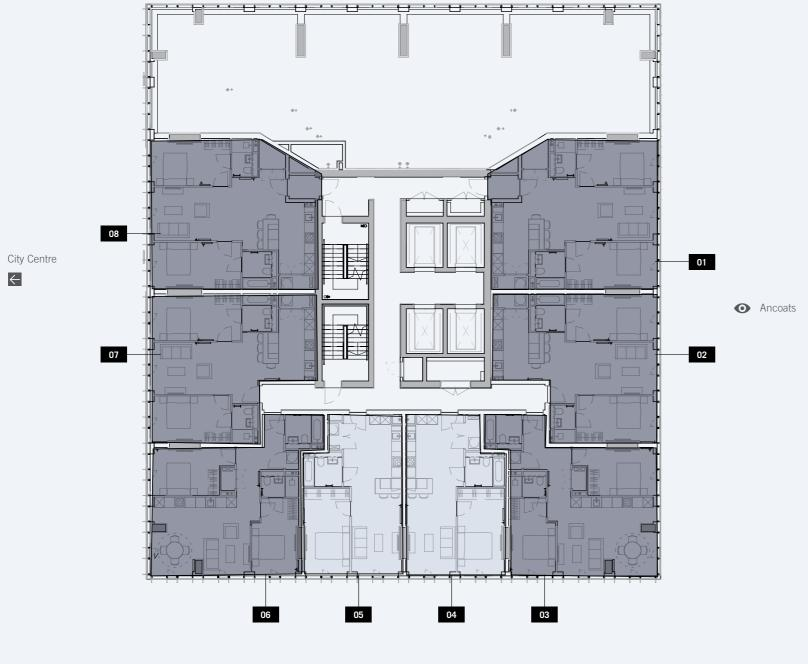




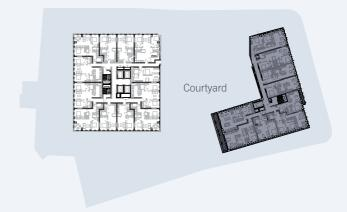
Piccadilly Basin







| COLOR | APT NO | BEDROOM | TOTAL SIZE (SQFT) |
|-------|--------|---------|-------------------|
| | 1 | 2 BED | 860 |
| | 2 | 2 BED | 758 |
| | 3 | 2 BED | 755 |
| | 4 | 1 BED | 541 |
| | 5 | 1 BED | 538 |
| | 6 | 2 BED | 755 |
| | 7 | 2 BED | 758 |
| | 8 | 2 BED | 862 |
| | | | |

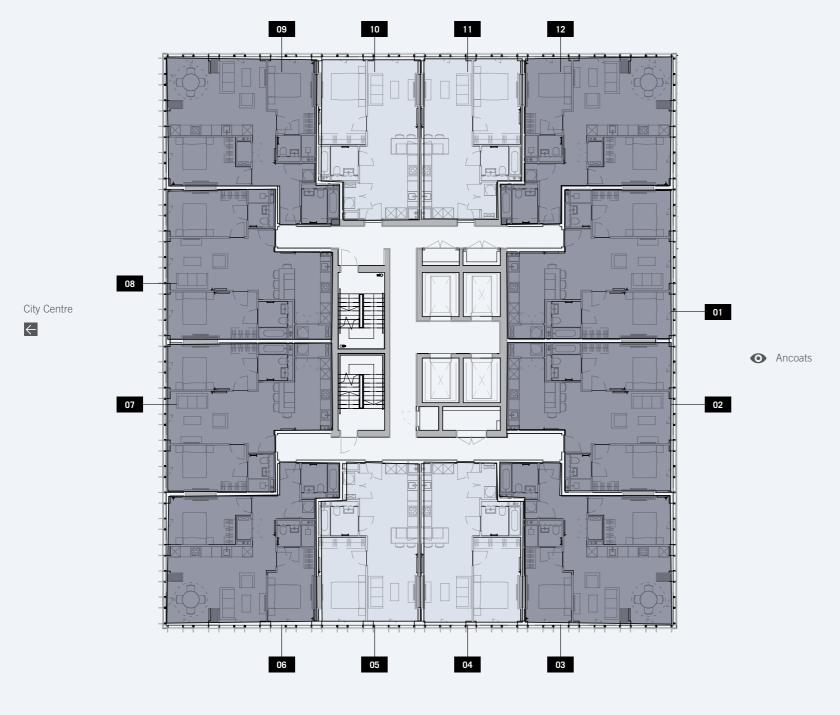












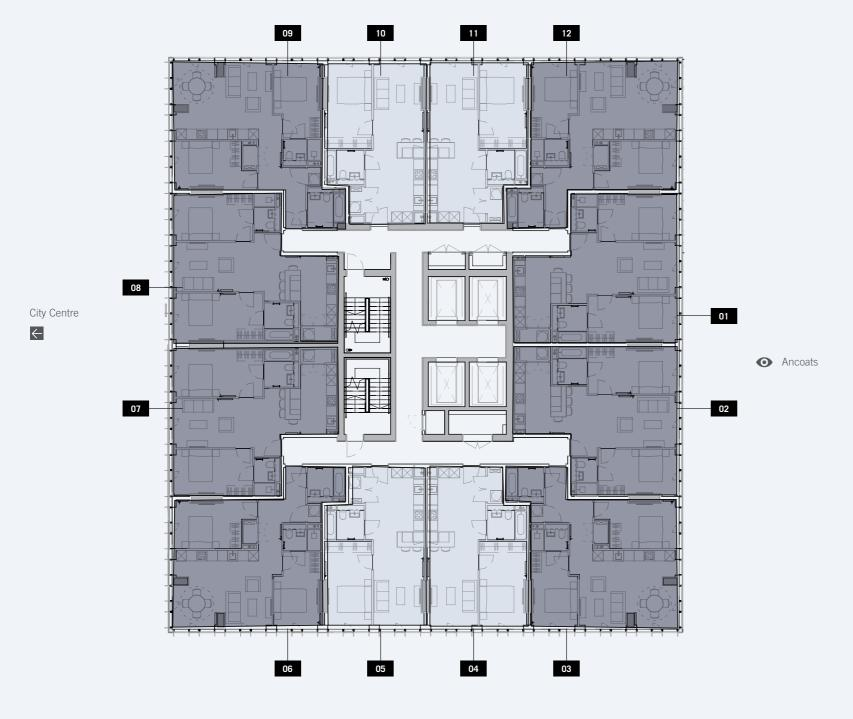
| COLOR | APT NO | BEDROOM | TOTAL SIZE (SQFT) |
|-------|--------|---------|-------------------|
| | 1 | 2 BED | 756 |
| | 2 | 2 BED | 758 |
| | 3 | 2 BED | 755 |
| | 4 | 1 BED | 541 |
| | 5 | 1 BED | 538 |
| | 6 | 2 BED | 755 |
| | 7 | 2 BED | 758 |
| | 8 | 2 BED | 758 |
| | 9 | 2 BED | 763 |
| | 10 | 1 BED | 538 |
| | 11 | 1 BED | 541 |
| | 12 | 2 BED | 764 |
| | | | |











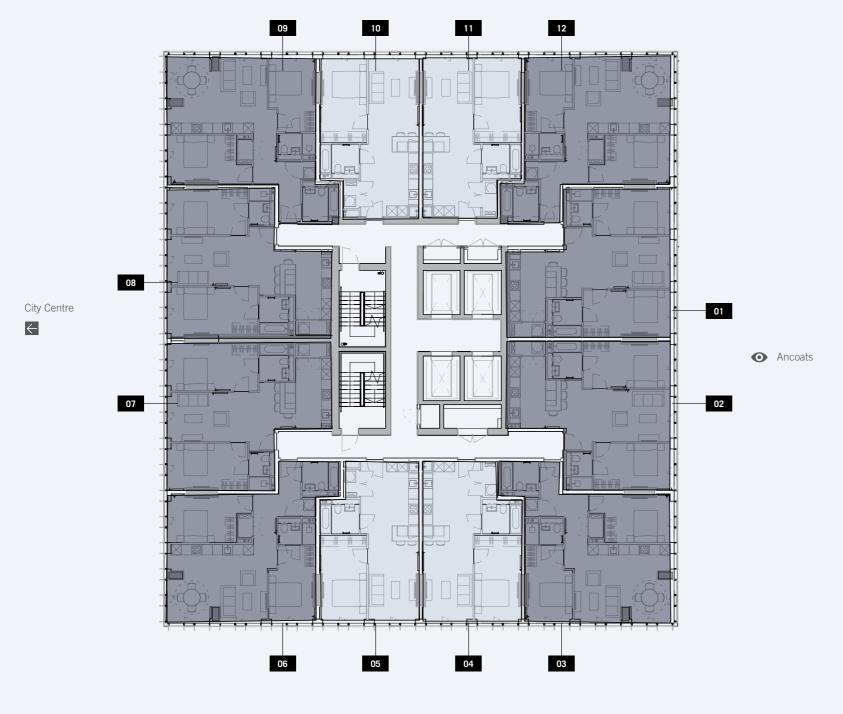
| COLOR | APT NO | BEDROOM | TOTAL SIZE (SQFT) |
|-------|--------|---------|-------------------|
| | 1 | 2 BED | 756 |
| | 2 | 2 BED | 758 |
| | 3 | 2 BED | 755 |
| | 4 | 1 BED | 541 |
| | 5 | 1 BED | 538 |
| | 6 | 2 BED | 755 |
| | 7 | 2 BED | 748 |
| | 8 | 2 BED | 750 |
| | 9 | 2 BED | 763 |
| | 10 | 1 BED | 538 |
| | 11 | 1 BED | 541 |
| | 12 | 2 BED | 764 |
| | | | |











| COLOR | APT NO | BEDROOM | TOTAL SIZE (SQFT) |
|-------|--------|---------|-------------------|
| | 1 | 2 BED | 756 |
| | 2 | 2 BED | 758 |
| | 3 | 2 BED | 755 |
| | 4 | 1 BED | 541 |
| | 5 | 1 BED | 538 |
| | 6 | 2 BED | 755 |
| | 7 | 2 BED | 748 |
| | 8 | 2 BED | 750 |
| | 9 | 2 BED | 763 |
| | 10 | 1 BED | 538 |
| | 11 | 1 BED | 541 |
| | 12 | 2 BED | 763 |
| | | | |

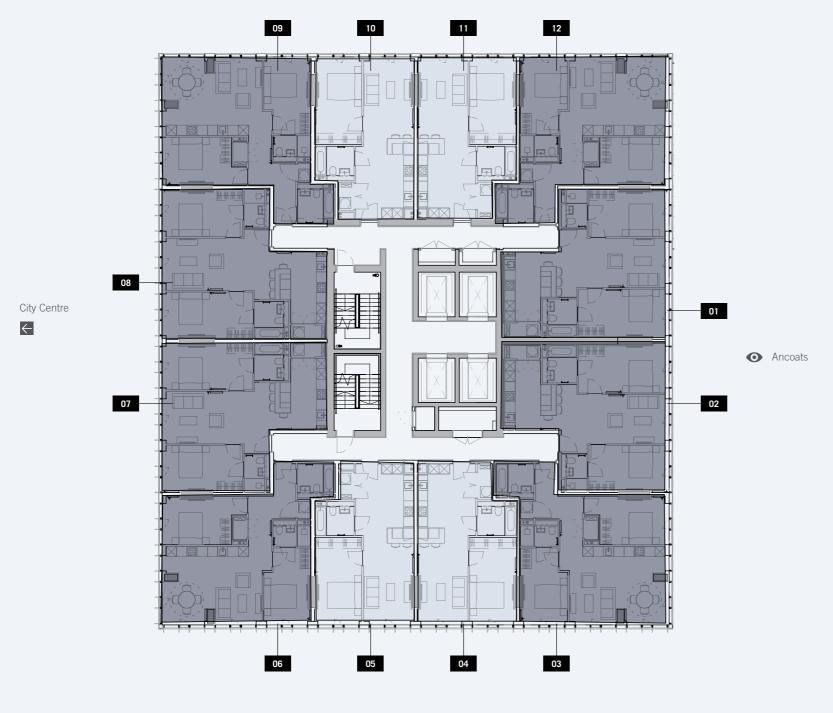









LEVEL 12 - 13



| COLOR | APT NO | BEDROOM | TOTAL SIZE (SQFT) |
|-------|--------|---------|-------------------|
| | 1 | 2 BED | 749 |
| | 2 | 2 BED | 748 |
| | 3 | 2 BED | 755 |
| | 4 | 1 BED | 541 |
| | 5 | 1 BED | 538 |
| | 6 | 2 BED | 755 |
| | 7 | 2 BED | 758 |
| | 8 | 2 BED | 758 |
| | 9 | 2 BED | 763 |
| | 10 | 1 BED | 538 |
| | 11 | 1 BED | 541 |
| | 12 | 2 BED | 763 |
| | | | |



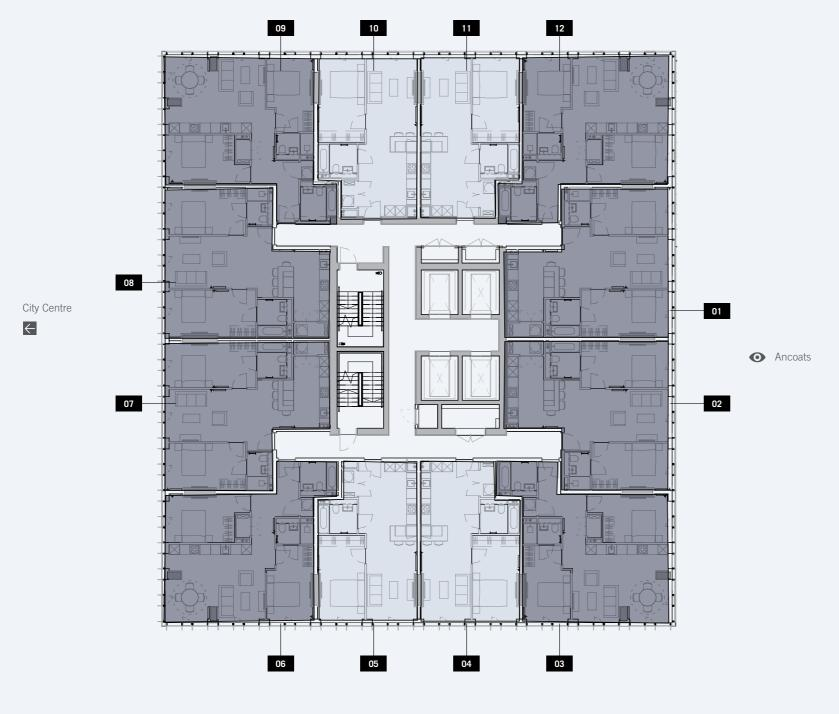




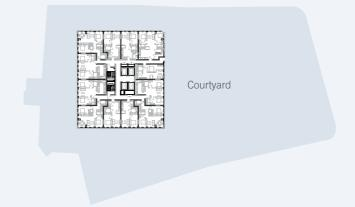





LEVEL 14 - 30



| COLOR | APT NO | BEDROOM | TOTAL SIZE (SQFT) |
|-------|--------|---------|-------------------|
| | 1 | 2 BED | 756 |
| | 2 | 2 BED | 758 |
| | 3 | 2 BED | 755 |
| | 4 | 1 BED | 541 |
| | 5 | 1 BED | 538 |
| | 6 | 2 BED | 755 |
| | 7 | 2 BED | 758 |
| | 8 | 2 BED | 758 |
| | 9 | 2 BED | 763 |
| | 10 | 1 BED | 538 |
| | 11 | 1 BED | 541 |
| | 12 | 2 BED | 764 |
| | | | |

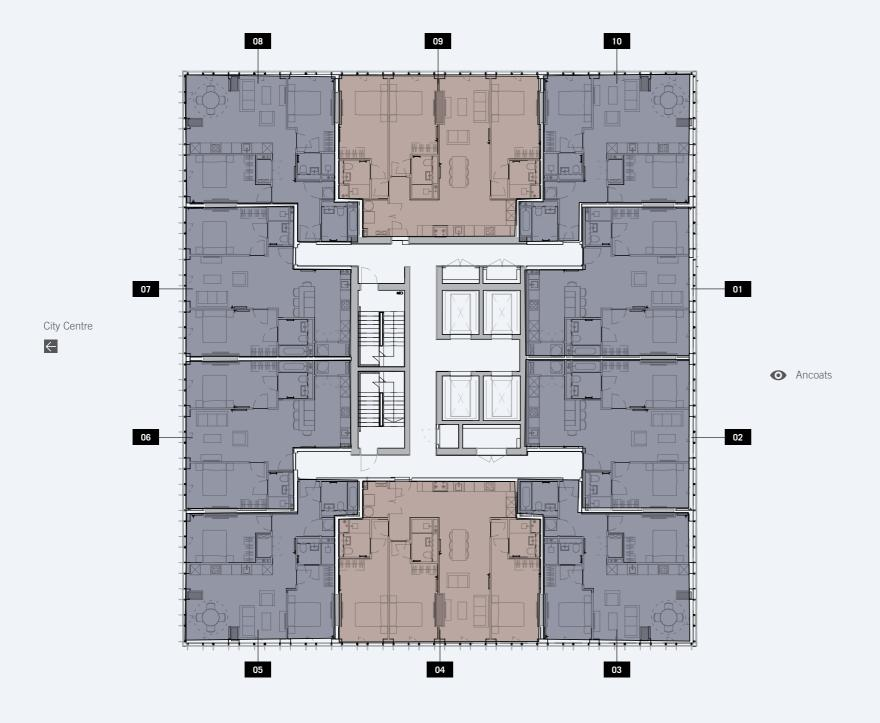












| COLOR | APT NO | BEDROOM | TOTAL SIZE (SQFT) |
|-------|--------|---------|-------------------|
| | 1 | 2 BED | 756 |
| | 2 | 2 BED | 758 |
| | 3 | 2 BED | 755 |
| | 4 | 3 BED | 1098 |
| | 5 | 2 BED | 755 |
| | 6 | 2 BED | 758 |
| | 7 | 2 BED | 758 |
| | 8 | 2 BED | 763 |
| | 9 | 3 BED | 1098 |
| | 10 | 2 BED | 763 |
| | | | |

